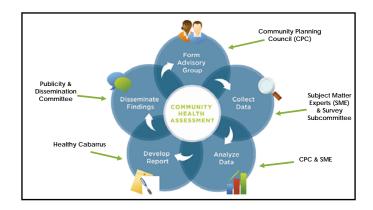


A process by which community members and stakeholders gain an understanding of the concerns of the community by identifying, collecting, analyzing, and disseminating information on community assets, strengths, resources, and needs.



What is a Community Needs Assessment?

- Engages many organizations, agencies and community members
- Informs action plans, decisions, funding requests
- Creates an environment for discussion and change
- Conducted every four years



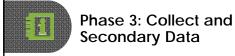




Phase 7: Share Results with Community
Phase 8: Develop Action Plans







Example of Local Sources

- Chamber of Commerce list of businesses
- NC Works Career Center employment and unemployment rates
- Law Enforcement Agencies- crime incidence, arrests
- Local Health Department- communicable disease rates, youth substance use survey, obesity, diabetes
- Hospitals, FQHCs, Community Free Clinic clinical health data
- Public School System- enrollment numbers, graduation rates, test scores



Phase 3: Collect and Secondary Data

State & National Sources

- NC Department of Environment and Natural Resources
- NC Department of Health & Human Services
- American Community Survey
- US Census
- Behavior Risk Factor Surveillance System
- Housing & Urban Development



Phase 4: Analyze Data and Make Interpretations

- Combine and interpret data from all sources
- Look at trends over time
- Compare county to state
- Consider the community's perception



Phase 5: Select Priorities

- Number of people affected
- Degree of disability or premature death
- Potential economic or social burdens
- Can we be successful?

Retreat - May 21, 2019

Phase 6: Create a Report



- Background and introduction
- County description
- Data collection process
- Data results- comparison to State
- Trends/comparison to previous CNA
- Community concerns/priorities



Phase 7: Share Results with the Community

- Identifies community groups to present work
- Reviews community presentation materials for accuracy
- Helps make presentations to community groups
- Obtains feedback from community members



- Information packets for elected officials
- Post on websites
- Mailings
- Brochures/summary handouts
- Social media



Task Forces convened to address priorities

- Potential partners
- Task Force Objectives
- Baseline Data
- Intervention, Setting, Timeframe
- Evaluation measures





Coalition and Action Plan Support 2016-2019

Substance Use \$1.35 million \$577,000 Mental Health

Childhood Obesity \$1.17 million



Member Commitment

Personal Characteristics Desired:

- · Possess an ability to listen, analyze, think clearly and creatively, and work well with people individually and in a group.
- Willing to prepare for and attend community planning council meetings, ask questions, take responsibility, and follow through on assignments.
- Possess honesty, integrity, sensitivity to and tolerance of different views, and ability to disseminate pertinent information.
- · Shares common vision and mission of Healthy Cabarrus.

Member Commitment

Individual Community Planning Council Member Responsibilities:

- Review the agenda and supporting materials prior to meetings.
 Provide statistics and data; assist with community survey collection; and other forms of information pertaining to your area of expertise.
- Be active in discussions; ask questions and provide input
- · Assist in prioritizing community needs and gaps.
- Serve on subcommittees when applicable.
- Disseminate CNA findings and processes with community

Member Commitment

Individual Community Planning Council Member Responsibilities:

 If you will miss a meeting, notify Marcella and Sandra and please plan to send a proxy in your place.

NOTE: If you will miss more than two (2) meetings you will be required to participate in a 30 minute call with Marcella and/or Sandra to go over the material and discussion from future missed meetings.



Meeting Dates and Topics



September 19: Introduction to the CNA - Healthy NC 2030

- 2020 CNA Process and Timeline
- Review CPC Member Roles Collective Impact since 2019
- Healthy NC2030 Activity

October 17: Cabarrus County Profile



- Population DemographicsSocial and Economic Factors
- Crime and Safety

Change in Location Meeting at Kannapolis Train Station

Meeting Dates and Topics



November 21: Education and Employment

- Education Early Childhood
- Education K-12
- Vocational and Employment

December 19: Pregnancy, Infant and Sexual Health

- Pregnancy, Maternal and Infant HealthMorbidity, Mortality
- Sexually Transmitted Infections and Diseases

Meeting Dates and Topics



January 16: Clinical Care and Wellness

- Clinical Care (Adult Health)
- Clinical Care (Child Health)
- Dental Care
- Health and Wellness

February 20: Substance Use, Mental Health and IDD

- Substance Use Mental Health
- Intellectual and Developmental Disabilities (IDD)
 Adverse Childhood Experiences (ACEs) Data

Meeting Dates and Topics



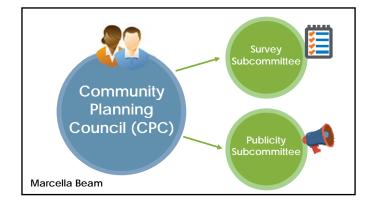
March 19: Built and Physical Environment

- HousingTranspiration
- Physical Environment

April 16: Review and Recap

- Secondary Data Overview-Recap
- Community Survey Results

May 21: Priority Retreat





Survey subcommittee will be responsible for the following:

- 1. Review 2016 Community Survey and Key Informant Survey design and questions.
- 2. Determine if surveys need to be revised to change the design and/or add/remove questions.
- 3. Determine a plan for publicizing surveys to the community.

Survey subcommittee will meet once to review previous survey tools and create a plan for future meetings/communication.

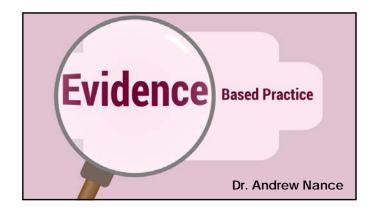


Publicity and Dissemination subcommittee will be

responsible for the following:

- 1. Develop a dissemination plan for 2020 Community Needs Assessment (CNA).
- a) Presentations: Create a spreadsheet listing community organizations and entities that may benefit from a presentation on the 2020 CNA results. b) Media: Determine a plan for publicizing the results of the 2020 CNA to the community.
- 2. Develop an internal goal for the number of community members/organizations to be reached through presentations.
- 3. Review PowerPoint presentation of 2020 CNA results and accompanying script and provide feedback.

Publicity and Dissemination sub-committee will meet during the Spring or Summer of 2020.





Clinical Care On your own: Please rank these indicators by importance to you and your community with "1" being the most important. Ranking Indicator (1-9) Definition Percentage of population under age 65 without health insurance Early prenatal care Percent of women who receive early prenatal care Percent of adults who had a routine checkup in the past year Primary care physicians Ratio of population to primary care physicians Rate of substance abuse and mental health-related visits to emergency departments (per 100,000 population) Percentage of vaccination coverage among children enrolled in kindergarten Mental Health ED Vaccinations Heart disease mortality Age-adjusted rate of heart disease deaths (per 100,000 population) Suicide deaths Age-adjusted suicide death rates (per 100,000 population) School nurse ration Ratio of registered nurses who are employed to provide school nursing services to students

Discuss and identify your top 3 as a table.

Healthy Cabarrus

Health Behaviors you and your community with "1" being the most important.				
Ranking (1-12)	Indicator	Definition		
	Youth tobacco use	Parentage of high school students reporting current use of any tobacco product		
	Physical activity	Percentage of adults meeting CDC Aerobic Recommendations		
	Illicit drug use	Percent of people aged 12 or older who used illicit drugs in the past month		
	Smoking during pregnancy	Percentage of women who smoke during pregnancy		
	Adult smoking	Percentage of adults who are current smokers		
	Teen birth rate	Rate of births to females age 15 to 19 (per 1,000 pop)		
	Excessive drinking	Percentage of adults reporting binge or heavy drinking		
	Breastfeeding	Percentage of infants who were exclusively breastfed through 6 months		
	Deaths due to falls	Age-adjusted rate of unintentional fall deaths (per 100,000 pop)		
	HIV diagnosis	Rate of new HIV infection diagnoses (per 100,000 pop)		
	Unintended pregnancy	Percentage of pregnancies that are unintended		
	Sugar-sweetened beverage consumption	Percentage of adults who consumed sugar-sweetened beverages one or more times per day.		

Discuss and identify your top 3 as a table.



Ranking	Indicator	Definition
	Families below 200% FPL	Percent of families living below 200% Federal Poverty Level
	Adverse Childhood Experiences	Percent of children with two or more adverse childhood experiences
	Unemployment	Percent of population age 16 and older unemployed but seeking work
	High School graduation	Percent of ninth-grade cohort that graduates in four years
	Fourth grade reading proficiency	Reading achievement levels of fourth grade North Carolina public school student
	Disconnected youth	Percent of teens and young adults ages 16 - 24 who are neither working nor in school
	Income inequality	Ratio of household income at the 80th percentile to income at the 20th percentile
	Residential segregation	Index of dissimilarity where higher values indicate greater residential segregation between black and white county residents
	Incarceration rate	Rate of incarceration in North Carolina prisons (per 100,000 pop)
	Violent crime rate	Number of reported violent crime offenses per 100,000 population
	Suspension from school	Number of out-of-school short-term and long-term suspensions in educational facilitates for all grades
	Children investigated for abuse or neglect	Rate of children who are reported to Child Protective Services for suspected maltreatment

Discuss and identify your top 3 as a table.

Healthy Cabarrus



Discuss and identify your top 3 as a table.

Healthy Cabarrus

Health Outcomes On your own: Place an "X" next to the 3 TOP INDICATORS from this list.			
Place 'X" Top 3	Indicator	Definition	
	Infant mortality	Number of all infant deaths (within 1 year), per 1,000 live births	
	Low birth weight	Percent of babies born with birth weight <2,500 grams	
	Life expectancy	Life expectancy (years) at birth - average	
	Poor or fair health	Percentage of adults reporting fair or poor health (age-adjusted)	
	Frequent mental distress	Percentage of adults reporting 14 or more days of poor mental health per month	
	HIV prevalence	Number of persons aged 13 years and older living with a diagnosis of human immunodeficiency virus (HIV) infection per 100,000 population	
	All cancer mortality	Deaths from all cancers per 100,000 population	
	Diabetes prevalence	Percentage of adults who reported being told by a health professional that they have diabetes (excludes prediabetes and gestational diabetes)	
	Adult obesity	Percentage of adults that report a BMI of 30 or more	
	Children - Overweight or Obese	Children ages 10-17 who are overweight or obese	

Discuss and identify your top 3 as a table.

Healthy Cabarrus



